

REVISED 9/12/18



JOULLE CHANDELIER JOULLE 26-001

MATERIALS (FINISHES)

ANODIZED ALUMINUM (AGED BRONZE, GOLDEN BRONZE, BLACK, SILVER)

SOLID OPTIC CRYSTAL (CLEAR, FROSTED, SMOKE)

WEIGHT

19.1 LBS

LAMPING

INTEGRATED LED (QTY 26) 1.3W, 3000K ELV AND PHASE DIMMABLE

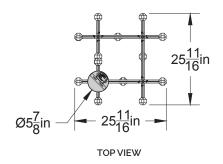
CERTIFICATIONS

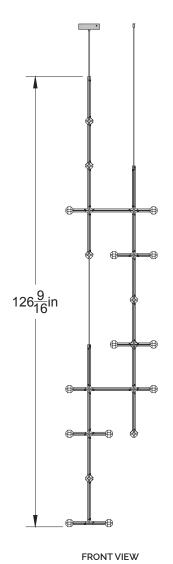
ETL LISTED (120V) - PENDING

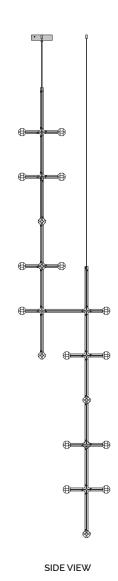
NOTES

JOULLE IS COMPRISED OF MODULAR COMPONENTS AND IS MEANT TO BE ASSEMBLED ON-SITE BY A QUALIFIED ELECTRICIAN AND INSTALLATION PROFESSIONAL.









© 2018, LAKE AND WELLS, LLC ALL RIGHTS RESERVED

