
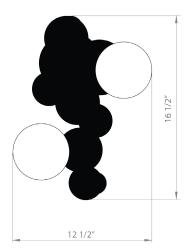


PICTURED IN SATIN BRASS





BUBBLY 02-LIGHT SCONCE

DIMENSIONS 16.5 × 12.5 × 11 IN 42 × 32 × 28 CM

MATERIALS Brass

FINISHES Polished nickel Polished brass Satin brass Oil-rubbed bronze

WEIGHT 14 LB 6.4 KG

ILLUMINATION 120V / 240V Accepts (2) E26/E27 bulbs 6W LED bulbs provided Matte white finish, 2700K; Dimmable


INSTALLATION 6^{1/2}-IN backplate Hardwire install

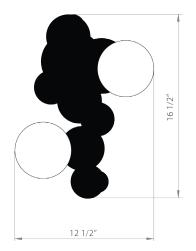
LEAD TIME 8-10 weeks

Please inquire for custom options.



PICTURED IN SATIN BRASS WITH SMOKED GLASS





BUBBLY 02-LIGHT SCONCE WITH GLASS

DIMENSIONS

16.5 × 12.5 × 11 IN 42 × 32 × 28 CM

MATERIALS

Brass, hand-blown glass

FINISHES

Polished nickel Polished brass

Satin brass

Oil-rubbed bronze

WEIGHT

16 LB

7.3 KG

ILLUMINATION

120V / 240V

Accepts (2) E12 / E14 bulbs 3W LED bulbs provided

Clear amber finish, 2700K;

Dimmable

INSTALLATION

6^{1/2}-IN backplate Hardwire install

LEAD TIME

10-12 weeks

Please inquire for custom

options.